VFW - Voice of Democracy - Application Tutorial

1 This is a sample VFW Flyer



2 Access the VFW Scholarship using the ScholarsApp Platform:

You must take action one of two ways to navigate to the specific VFW Post Voice of Democracy Scholarship you're applying to below.


- Scan the QR code provided in the VFW flyer.
- OR copy the bit.ly link under the QR code provided in the flyer and paste it into your web browser to navigate directly to the specific scholarship page.

(Instruction on how to use the QR code and link at the bottom)

3 QR CODE



4 LINK



How to use the QR code or a Link

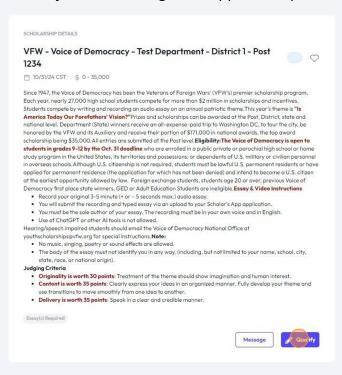
- **5** How to scan QR Code on your mobile phone.
 - Open the camera app on your phone.
 - Point at the QR Code
 - Tap the Notification:
 - A link will appear on your screen. Tap it to open the webpage.



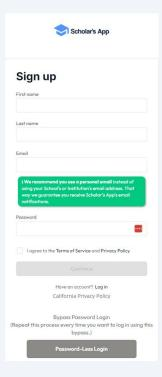
Copy the link provided in the flyer and paste it into your web browser to navigate directly to the specific scholarship page.

After using the QR code or the link, you'll land on the scholarship listing page specific to your Post for Voice of Democracy.

Click the blue "Qualify" button to begin the application process.

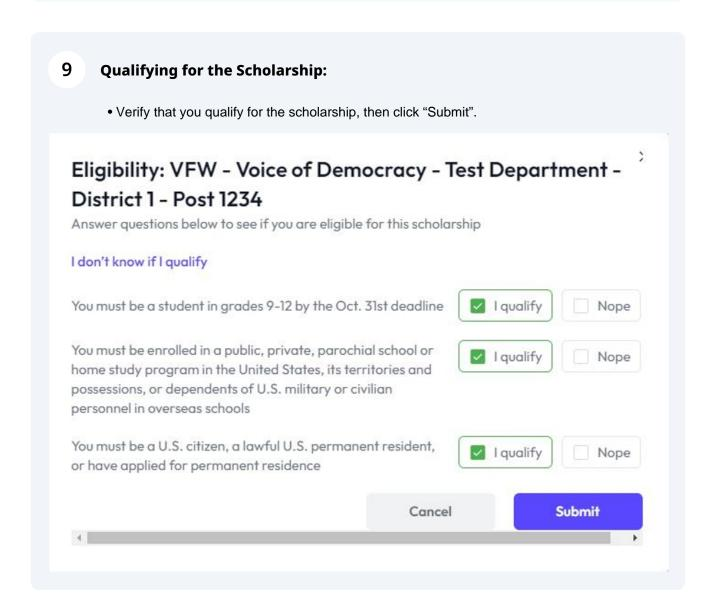


Once "Qualify" is selected, you will be prompted to either sign up with a new account or log in to your existing account with Scholar's App.

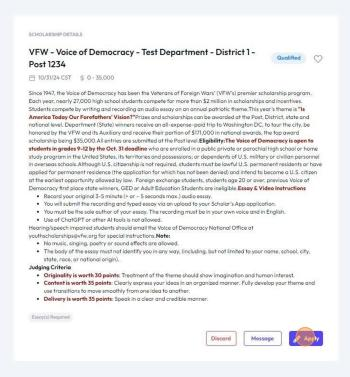


i

Tip! When signing up a new account, only step 1 "My profile" are required information. Step 2 (About me) and Step 3 (Academic info) is optional so you do not need to fill Step 2-3 of your onboarding if you do not want to.



Once you submit that you qualify for this scholarship, click the bottom right corner highlighted blue with the button "Apply".



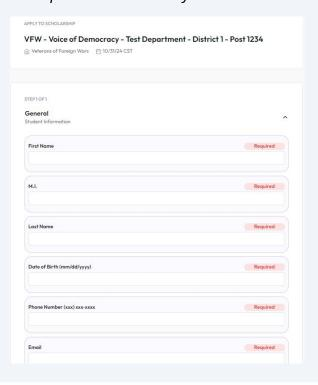
11 Filling Out the Application Form:

Your web browser will open up another tab with the application available to be filled out.

Complete all required fields marked with red and labelled "Required".

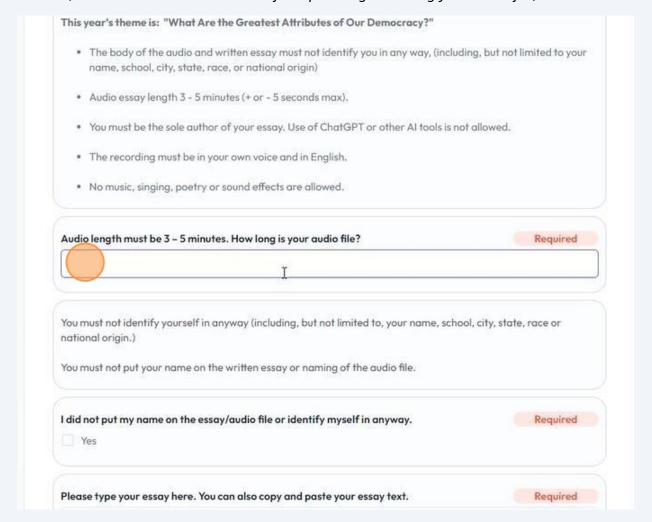
Note that the information in the application form is separate from your profile details.

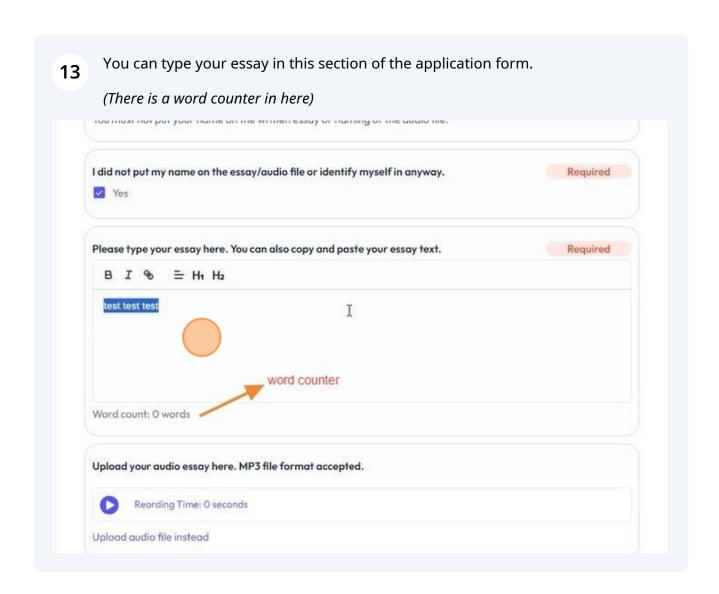
(All fields marked as required are mandatory in order to submit the application)



Specify the length of your audio file (in minutes) and avoid labeling the essay audio file with your name.

(You can return to this section after uploading/recording your audio file)



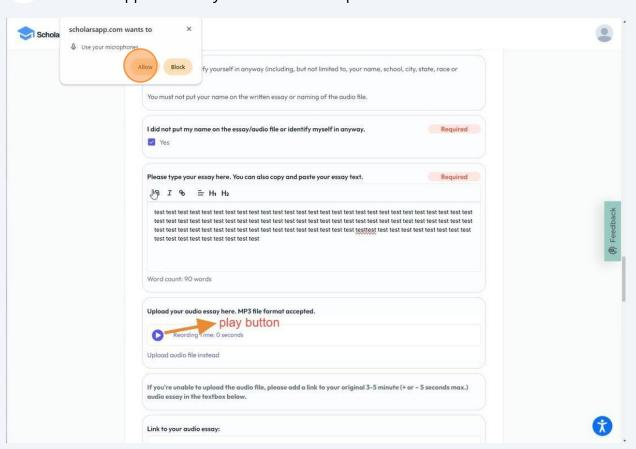


Instructions on how to upload your audio file

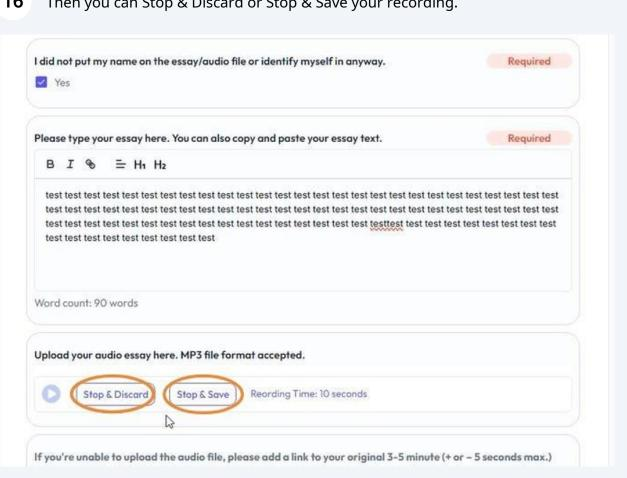
You can choose to upload your audio file or record on the platform. If uploading 14 your audio file, the file type must be a MP3. (Further instructions below) B I % = H₁ H₂ Word count: 90 words Upload your audio essay here. MP3 file format accepted. Reording Time: O seconds upload button Upload audio file instead If you're unable to upload the audio file, please add a link to your original 3-5 minute (+ or – 5 seconds max.) audio essay in the textbox below. Link to your audio file Link to your audio essay: Hearing/speech impaired students should email the Voice of Democracy National Office at

How to use the recorder on the platform

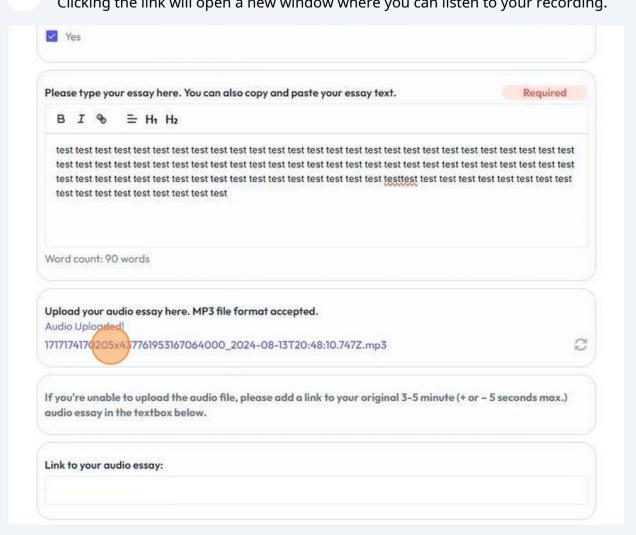
Click the play button, and a prompt will appear asking for permission for ScholarsApp to access your device's microphone.

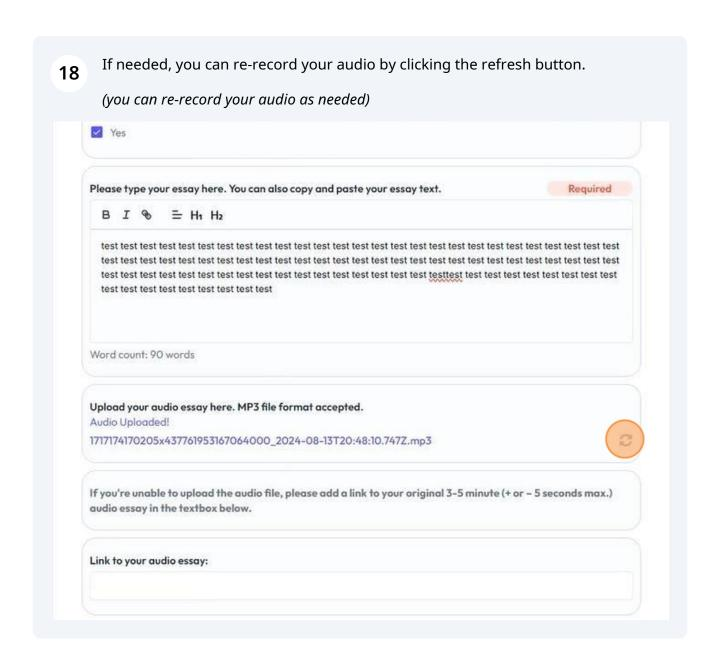


Then you can Stop & Discard or Stop & Save your recording.

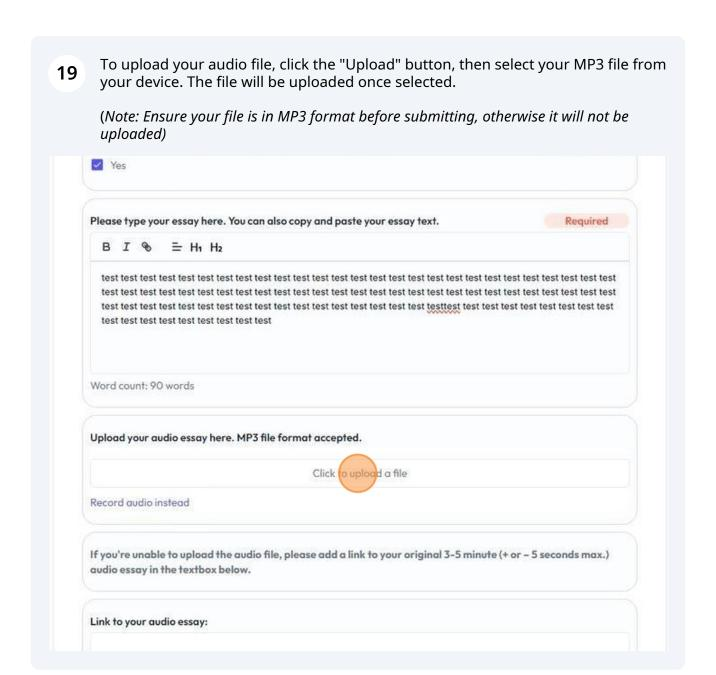


After saving your recording, it will automatically upload, and a link will appear. Clicking the link will open a new window where you can listen to your recording.



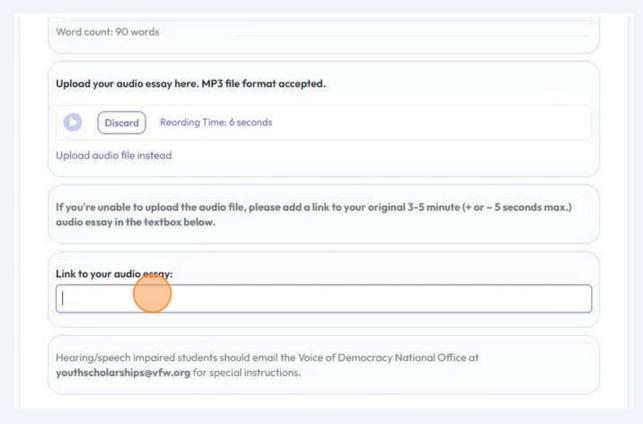


How to upload your audio file

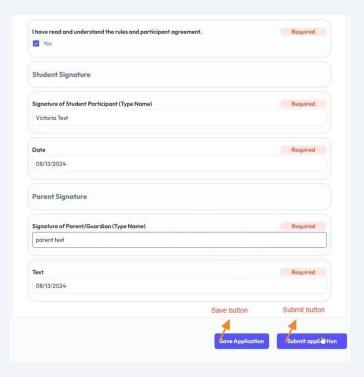


Uploading audio file using a link

You can also paste the link of your audio file here. Ensure that the link you provide is accessible to everyone by making permissions to access the link for everyone, so anyone reviewing your application can listen to your audio.



Once all required fields are completed, you can either submit your application or save it if you're not ready to submit yet. You'll still have the option to edit your submission until the deadline.



22 Confirmation:

• Once you submit your application, it will updated under the tab "applied" on your main page.

SCHOLARSHIP DETAILS

VFW - Voice of Democracy - Test Department - District 1 - Post 1234



☐ 10/31/24 CST \$ 0 - 35,000

Since 1947, the Voice of Democracy has been the Veterans of Foreign Wars' (VFW's) premier scholarship program. Each year, nearly 27,000 high school students compete for more than \$2 million in scholarships and incentives. Students compete by writing and recording an audio essay on an annual patriotic theme. This year's theme is "Is America Today Our Forefathers' Vision?" Prizes and scholarships can be awarded at the Post, District, state and national level. Department (State) winners receive an all-expense-paid trip to Washington DC, to tour the city, be honored by the VFW and its Auxiliary and receive their portion of \$171,000 in national awards, the top award scholarship being \$35,000. All entries are submitted at the Post level. Eligibility: The Voice of Democracy is open to students in grades 9-12 by the Oct. 31 deadline who are enrolled in a public private or parochial high school or home study program in the United States, its territories and possessions; or dependents of U.S. military or civilian personnel in overseas schools. Although U.S. citizenship is not required, students must be lawful U.S. permanent residents or have applied for permanent residence (the application for which has not been denied) and intend to become a U.S. citizen at the earliest opportunity allowed by law. Foreign exchange students, students age 20 or over, previous Voice of Democracy first place state winners, GED or Adult Education Students are ineligible. Essay & Video Instructions

- Record your original 3-5 minute (+ or 5 seconds max.) audio essay.
- · You will submit the recording and typed essay via an upload to your Scholar's App application.
- · You must be the sole author of your essay. The recording must be in your own voice and in English.
- · Use of ChatGPT or other Al tools is not allowed.

Hearing/speech impaired students should email the Voice of Democracy National Office at youthscholarships@vfw.org for special instructions. Note:

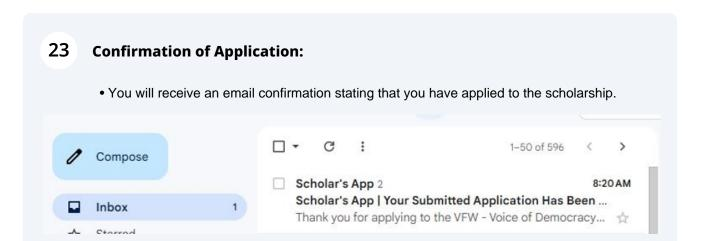
- No music, singing, poetry or sound effects are allowed.
- The body of the essay must not identify you in any way, (including, but not limited to your name, school, city, state, race, or national origin).

Judging Criteria

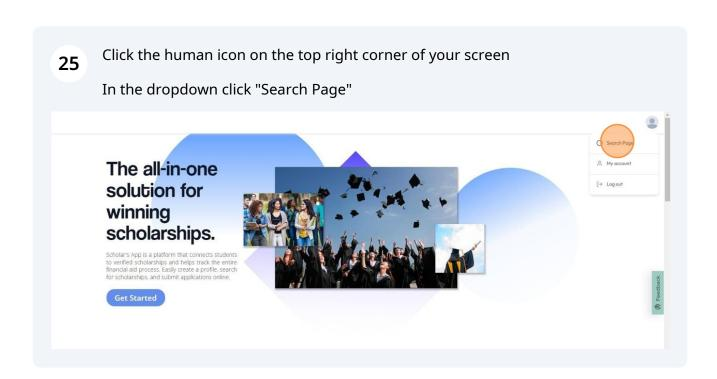
- . Originality is worth 30 points: Treatment of the theme should show imagination and human interest.
- Content is worth 35 points: Clearly express your ideas in an organized manner. Fully develop your theme and
 use transitions to move smoothly from one idea to another.
- · Delivery is worth 35 points: Speak in a clear and credible manner.

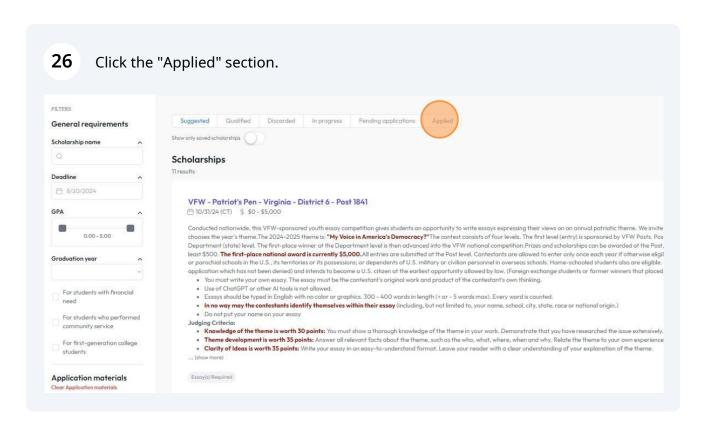
Essay(s) Required

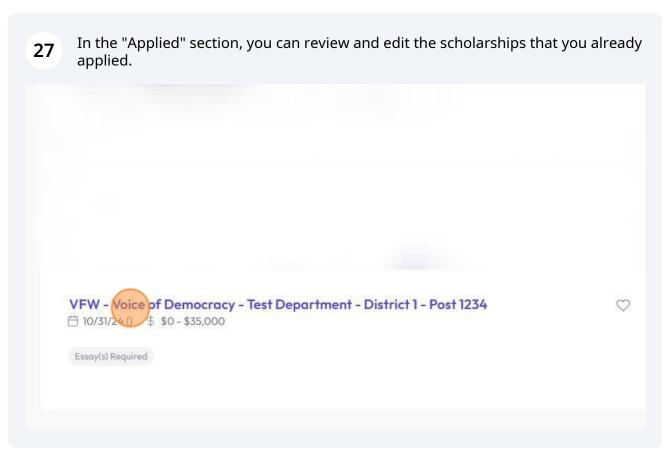
View Application



You can also verify your application status on the ScholarsApp search page under the "Applied" section.







By following these steps, you can efficiently apply for scholarships using the ScholarsApp platform.